


## Digital writing tools



**ÇOMU ELT Department** 

by S. Razi

#### Outline



- Introduction to digital writing tools
- Basic principles
- Sample tools

# Introduction to digital writing tools

- Are they beneficial in terms of developing better writing skills?
- In general, they can contribute to learning.
- Basic principles:
  - Calculate readability
  - Check word frequency
  - Check against mechanical mistakes/errors
  - Similarity

## Readability analysis

- Measure the linguistic complexity of texts by assessing their difficulty with reference to
  - average number of syllables per word,
  - average word lengths,
  - average sentence lengths, and/or
  - frequencies of words that appear in a text.
- Fry's formulate works on a sample of 100 words which come from the beginning, middle, and the end of the text; and calculates the difficulty in positive correlation with word and sentence lengths.

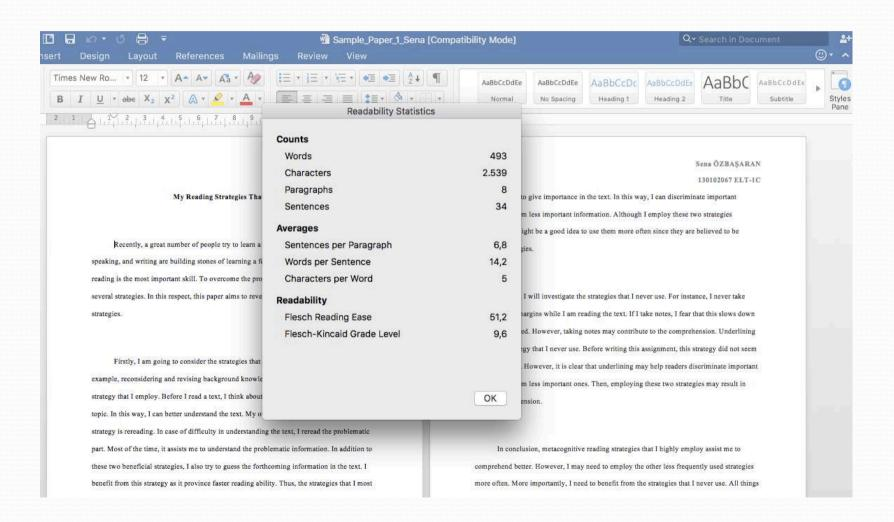
# The Flesch Reading Ease Readability Formula

- The specific mathematical formula is:
  - RE =  $206.835 (1.015 \times ASL) (84.6 \times ASW)$
  - RE = Readability Ease
  - ASL = Average Sentence Length (i.e., the number of words divided by the number of sentences)
  - ASW = Average number of syllables per word (i.e., the number of syllables divided by the number of words)
- The output ranges from 0 to 100.
  - The higher the number, the easier the text is to read.
  - 90.0 100.0: easily understandable by an average 5th grader.
  - 60.0 70.0: easily understood by 8th and 9th graders.
  - 0.0 30.0: easily understood by college graduates.

# The Flesch-Kincaid Grade Level Readability Formula

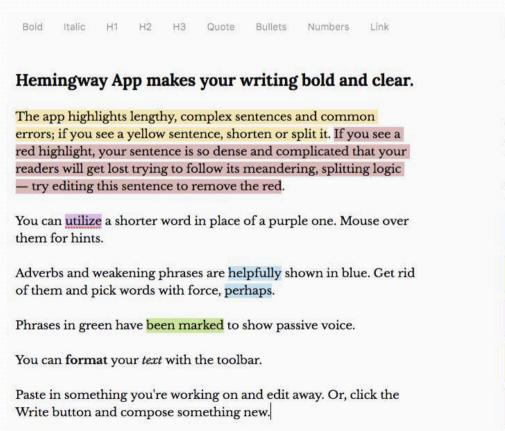
- Step 1: Calculate the average number of words used per sentence.
- Step 2: Calculate the average number of syllables per word.
- **Step 3:** Multiply the average number of words by 0.39 and add it to the average number of syllables per word multiplied by 11.8.
- Step 4: Subtract 15.59 from the result.
  - FKRA =  $(0.39 \times ASL) + (11.8 \times ASW) 15.59$
  - FKRA = Flesch-Kincaid Reading Age
  - ASL = Average Sentence Length (i.e., the number of words divided by the number of sentences)
  - ASW = Average number of Syllable per Word (i.e., the number of syllables divided by the number of words)
- The score indicates a grade-school level (i.e., a score of 9.3 means that a ninth grader would be able to read the document).

# Check readability for Microsoft Word documents



### Hemingway editor

#### http://www.hemingwayapp.com Calculate readability





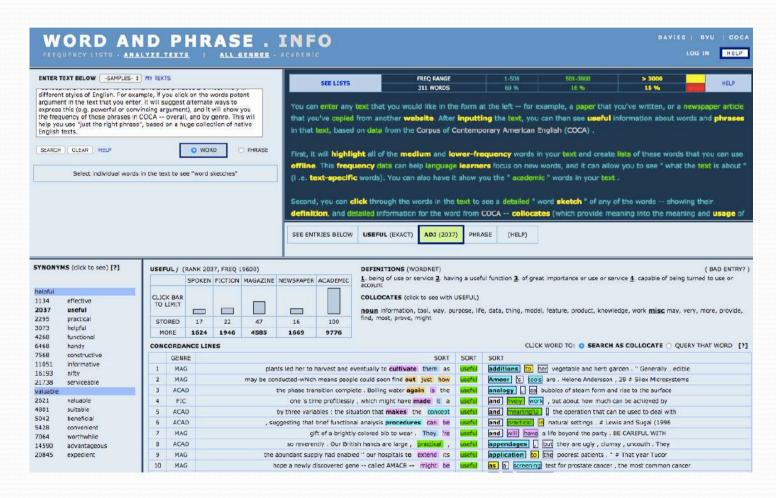
### For more on readability

Visit
 http://www.readabilityformulas.com/

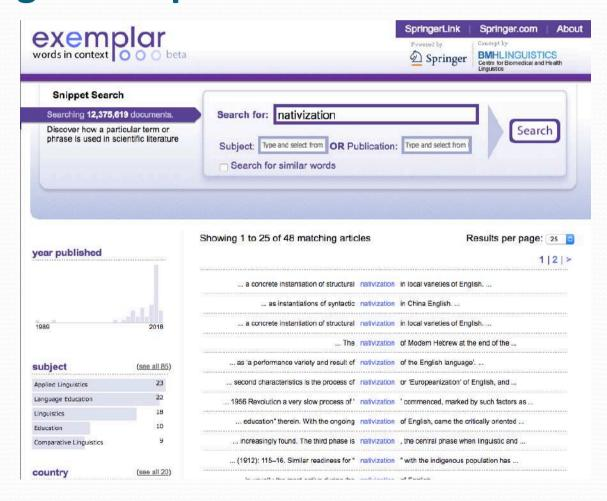
To calculate SMOG, visit
 http://webpages.charter.net/ghal/SMOG.html

#### Word and Phrase

# Word frequency check, corpus www.wordandphrase.info



# **Exempler**Words in context www.springerexemplar.com



#### Marking mate

# Check your writing www.readingandwritingtools.com

#### Step 1: Copy your paper into the box below come to my mind before reading the text. It is quite important to remember these questions while reading as these questions assist the to relate new information with my background knowledge. I also try to anticipate how to use the knowledge that I learn from the text. This is also important because I can identify where to give importance in the text. In this way, I can discriminate important information from less important information. Although I employ these two strategies frequently, it might be a good idea to use them more often since they are helieved to be effective strategies Thirdly, I will investigate the strategies that I never use. For instance, I never take notes into the margins while I am reading the text. If I take notes, I fear that this slows down my reading speed. However, taking notes may contribute to the comprehension. Underlining is another strategy that I never use. Before writing this assignment, this strategy did not seem effective to me. However, it is clear that underlining may help readers discriminate important information from less important ones. Then, employing these two strategies may result in better comprehension. In conclusion, metacognitive reading strategies that I highly employ assist me to comprehend better. However, I may need to employ the other less frequently used strategies more often. More importantly, I need to benefit from the strategies that I never use. All things considered, although the use of strategies differs from one reader to the other one, it is essential to be aware of the existence of different strategies in order to employ them appropriately. Step 2: What do you want Marking Mate to check? Use standard settings (try this the first time!) Change settings Step 3: Check your paper with Marking Mate!

Your Results	
What the colors below mean:  **Coademic Style = Red   Grammar / Spelling = Green   General Style = Blue	Donat Coul
PARAGRAPH 1:  Recently, a great number of people try to learn a foreign language. Reading, listening, and writing are building stones of learning a foreign language. Among them, reading is the most important skill. To overcome the problems in reading, readers employ several strategies. In this respect, this paper aims to reveal my employment of reading strategies.	Report Card ?  Paragraph Rating: Sentence Rating: Vocabulary Rating: Academic Style Rating: Grammar/Punctuation Rating: General Writing Style Rating:
	Overall Score: 6/12 🕙

#### grammarly

#### Check your writing and similarity

www.grammarly.com





#### Sign up now and correct your errors

#### Additional benefits include:

- Error explanations and correction tips
- Context-optimized synonym suggestions
- Citation assistance to help you avoid plagiarism

Email	
Password	
What best describes you?	~

## Polish my writing

#### **Check your writing**

www.polishmywriting.com



About Download Demonstration

Developers

Contact

#### Try After the Deadline

Instructions: paste or compose a document below. Click Check Writing to get feedback on your writing. Click an underlined spelling error, grammar suggestion, or style suggestion to see more options.

#### THE ROLE OF USING NATIVE LANGUAGE IN LEARNING SECOND LANGUAGE

The process of education of L2 as English sometimes may be daunting young learners, particularly in classroom environment. Whether L2 should be spoken in classroom or not has been a matter of debate among some authors for years. Especially, what authors debate is the role of speaking English completely to children's native language. However, there is a number of reasons why teachers should use both L1 and L2 in the class environment since this enables learners to feel more confident as well as relaxed, and make easier to adapt new language.

As the first point, there are some situations in which students are required to speak their mother tongue or foreign language they learn. This should be taken into consideration by teachers by virtue of differences of young learners. There is Philips's point of view that in favor of this claim (2001, n 6) "What is important is that the children are given clear guidelines on when they are expected to use English and when their first language is

Check Writing

#### Conclusion

- Make use of digital tools to improve your writing.
- Avoid paraphrasing tools as they do not work effectively.
- Gentle reminder!
  - Avoid contract cheating and act with integrity!
- Ensure the reliability of the tool!
  - Some digital tools may make a copy of your submission and distribute it to third parties!

